

CALTER • CALTER • WRAIGHT • WHITE

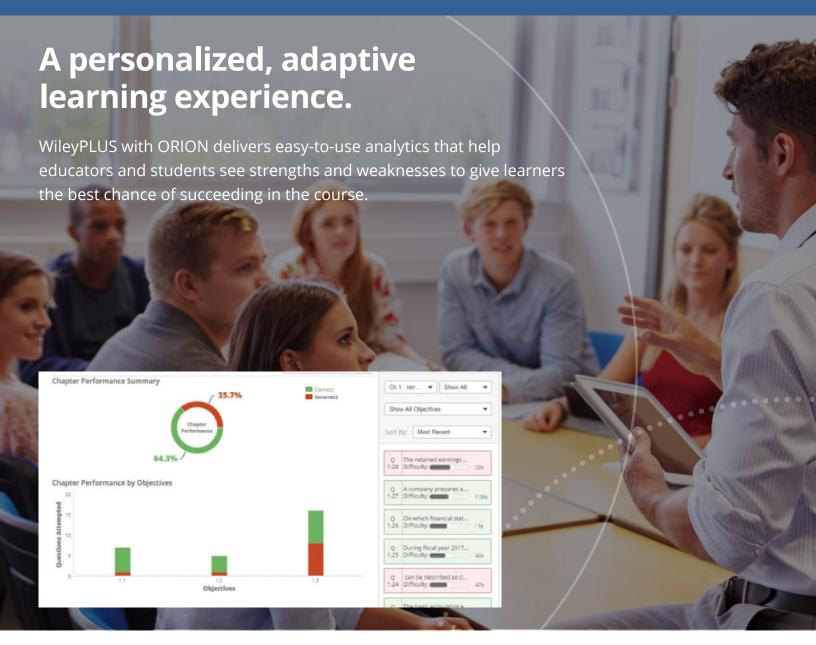
THIRD CANADIAN EDITION

# TECHNICAL MATHEMATICS

with CALCULUS



## WileyPLUS with ORION





# Identify which students are struggling early in the semester.

Educators assess the real-time engagement and performance of each student to inform teaching decisions. Students always know what they need to work on.



#### Help students organize their learning and get the practice they need.

With ORION's adaptive practice, students quickly understand what they know and don't know. They can then decide to study or practice based on their proficiency.



# Measure outcomes to promote continuous improvement.

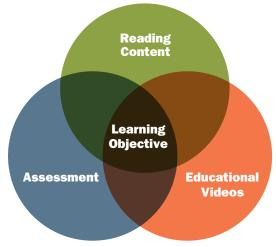
With visual reports, it's easy for both students and educators to gauge problem areas and act on what's most important.



#### **Streamlined Learning Objectives**


Easy to follow learning objectives help students make the best use of their time outside of class. Each learning objective is addressed by reading content, watching educational videos, and answering a variety of practice questions, so that no matter where students begin their work, the relevant resources and practice are readily accessible.





#### **Review and Practice**

Developing effective problem-solving skills requires practice, relevant feedback, and insightful examples with more opportunities for self-guided practice.

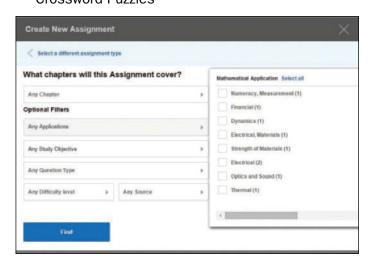


Narrated by the authors of the Canadian edition, Solution Walkthrough Videos provide easy-to-follow, step-by-step demonstrations of how to solve homework problems.

A new filtering capability in the assignment area allows instructors to customize assignments by using different filters including criteria related to technical applications, level of difficulty, and even learning objectives.

## Review and practice opportunities in *WileyPLUS* include:

- Solution Walkthrough Videos
- · Math Skills Review
- Audio Glossary
- Flashcards
- · Crossword Puzzles
- Powerpoint lecture slides
- · Practice Quizzes
- Test Bank
- · Instructors' Manual



# TECHNICAL MATHEMATICS WITH CALCULUS

THIRD CANADIAN EDITION

# TECHNICAL MATHEMATICS WITH CALCULUS



WILEY

Copyright © 2016 by John Wiley & Sons Canada, Ltd.

All rights reserved. No part of this work covered by the copyrights herein may be reproduced or used in any form or by any means—graphic, electronic, or mechanical—without the prior written permission of the publisher.

Any request for photocopying, recording, taping, or inclusion in information storage and retrieval systems of any part of this book shall be directed to the Canadian copyright licensing agency, Access Copyright. For an Access Copyright licence, visit www.accesscopyright.ca or call toll-free, 1-800-893-5777.

Care has been taken to trace ownership of copyright material contained in this text. The publishers will gladly receive any information that will enable them to rectify any erroneous reference or credit line in subsequent editions.

Care has been taken to ensure that the web links recommended in this text were active and accessible at the time of publication. However, the publisher acknowledges that web addresses are subject to change.

#### Library and Archives Canada Cataloguing in Publication

Calter, Paul, author

Technical mathematics with calculus / Paul A. Calter, Michael A. Calter, Paul D. Wraight, Sarah A. White. – Third

Includes bibliographical references and index.

ISBN 978-1-118-96214-5 (bound)

1. Mathematics—Textbooks. 2. Calculus—Textbooks. I. Calter, Michael A., author II. Wraight, Paul D., 1960-, author III. White, Sarah A. (Sarah Alicia), author IV. Title.

TA330.C3435 2015

510

C2015-907272-7

#### **Production Credits**

EXECUTIVE EDITOR: Zoë Craig

VP AND DIRECTOR OF MARKET SOLUTIONS: Veronica Visentin

SENIOR MARKETING MANAGER: Patty Maher

EDITORIAL MANAGER: Karen Staudinger

DEVELOPMENTAL EDITOR: Andrea Grzybowski

MEDIA EDITOR: Luisa Begani

ASSISTANT EDITOR: Ashley Patterson

PRODUCTION AND MEDIA SPECIALIST: Meaghan MacDonald

DESIGN: Joanna Vieira TYPESETTING: Aptara Inc. COVER DESIGN: Joanna Vieira

COVER IMAGES: FangXiaNuo/Getty Images, Inc.; TommL/Getty Images, Inc., Morsa Images/Getty Images, Inc.;

kokouu/Getty Images, Inc.

PRINTING AND BINDING: Quad/Graphics

The inside back cover will contain printing identification and country of origin if omitted from this page. In addition, if the ISBN on the back cover differs from the ISBN on this page, the one on the back cover is correct.

Printed and bound in the United States of America 1 2 3 4 5 QG 19 18 17 16 15



John Wiley & Sons Canada, Ltd. 90 Eglinton Ave. E., Suite 300 Toronto, Ontario M4P 2Y3 Visit our website at: www.wiley.ca

## **About the Authors**

#### **THIRD CANADIAN EDITION**

**Paul Wraight** is a professor of mathematics and electronics at Durham College in Oshawa, Ontario and has been teaching at the post-secondary level for over 15 years. He is a past president of the Ontario Colleges Mathematics Association and past chair of the Ontario Colleges Mathematics Council. Paul has also provided academic consultation in the development of several mathematics and technical publications. He is a passionate, down-to-earth educator who has been directly involved with several research projects dealing with retention and the at-risk student.

Sarah White has five years of teaching experience at Durham College in Oshawa, Ontario in the areas of science and engineering technology and general education. She also provides support and facilitation for the Centre for Academic and Faculty Enrichment at Durham College, in its annual program review and curriculum mapping process. Although she holds an Honours Bachelor of Science degree from the University of Waterloo, math doesn't come easy to Sarah. Reflecting on her own challenges with math has brought tremendous value to this edition as she uses her experiences both in and out of the classroom to focus on presenting content in a straightforward and easy to understand manner. Sarah is an enthusiastic and dedicated educator with a keen interest in educational research and pedagogical approaches to improve and enhance the student learning experience.

#### **U.S. EDITION**

**Paul Calter** is Professor Emeritus of Mathematics at Vermont Technical College and Visiting Scholar at Dartmouth College. A graduate of The Cooper Union, New York, he received his MS from Columbia University and an MFA from Norwich University. Professor Calter has taught technical mathematics for over 25 years. In 1987, he was the recipient of the Vermont State College Faculty Fellow Award.

Professor Calter is a member of the American Mathematical Association of Two Year Colleges, the Mathematical Association of America, the National Council of Teachers of Mathematics, the International Society for the Arts, Sciences, and Technology, the College Art Association, and the Author's Guild

Professor Calter is the author of several other mathematics textbooks, among which are Schaum's Outline of Technical Mathematics, Practical Math Handbook for the Building Trades, Practical Math for Electricity and Electronics, Mathematics for Computer Technology, Introductory Algebra and Trigonometry, and Technical Calculus.

**Michael Calter** is Associate Professor at Wesleyan University. He received his BS from the University of Vermont. After receiving his Ph.D. from Harvard University, he completed a post-doctoral fellowship at the University of California at Irvine.

Michael has been working on his father's mathematics texts since 1983, when he completed a set of programs to accompany *Technical Mathematics with Calculus*. Since that time, he has become progressively more involved with his father's writing endeavours, culminating with becoming co-author on the second edition of *Technical Calculus* and the fourth edition of *Technical Mathematics with Calculus*.

## **Preface**

The third Canadian edition of *Technical Mathematics with Calculus* has been significantly revised to incorporate features based on the most current and relevant pedagogical research in mathematics instruction for student success.

We continue to provide instructors with the tools they need to engage learning and teach content in a way that meets the needs of students. We present concepts in a straightforward, accessible manner meant to reduce common math anxiety by focusing on the essentials and providing a painless and easy to grasp learning experience. The text equips students with the necessary tools and problem-solving skills to be successful both in this course and in their chosen fields. The third Canadian edition of this well-respected text has been carefully developed to build upon the success of the second Canadian edition, while introducing a new, fresh approach as suggested by leading educational researchers, reviewers, colleagues, and students.

#### **FEATURES OF THE CANADIAN EDITION:**

- This text is presented predominantly in SI units, to complement the national and global use
  of these units. Where appropriate, there is a small retention of content based on the use of
  British Imperial units to allow students the opportunity to solve problems in either unitary
  system of designation.
- Canadian real-world applications appear throughout the text to illustrate the relevance and usefulness of technical mathematics outside of the classroom.
- The text reflects Canadian spelling conventions and terminology, and incorporates a Canadian geographical and cultural point of view.

#### **NEW TO THIS EDITION:**

Several areas of *Technical Mathematics with Calculus*, Third Canadian Edition have been thoroughly revised and new features have been added aimed at providing direct instruction to improve student understanding and success. These features break down essential mathematical components for reduced cognitive load and easier understanding. They also motivate students by linking the concepts presented in the pages of the book with their application in the world outside the classroom.

- Fully revised Chapter 1 with major revisions to chapters 2–10: The length of Chapter 1 has been significantly reduced from the second edition. Chapters 1–10 have been revised with user-friendly, manageable, compact content and helpful summaries for quick reference. We have focused on direct, step-by-step instruction to address issues commonly experienced by today's students such as blind assumption, math anxiety, and numeracy challenges.
- Revised Chapter 13: Sections on exponents and radicals in this chapter have been revised
  to respond to feedback from instructors and students who have used previous editions of
  the text.
- Revised Chapters 27 and 30: Sections covering derivatives of algebraic functions and integration have been heavily revised to improve and accelerate student understanding and success in these foundational areas of calculus.
- Reduced anecdotal peripheral information will lighten the cognitive load and lower the level of distraction for today's student. This aligns with current research-based evidence for teaching and learning.

ix

- **Revised chapter introductions** provide context for students by linking to and building upon material previously discussed in the textbook as well as answering the common questions "Why do I need to know this material and how is it important?"
- Section and chapter review questions have generally been reorganized and grouped according to the order in which the material is presented in the text. This will help students refer to the appropriate chapter section if they are experiencing difficulty with a review question.
- Additional tables summarize key concepts, definitions, and rules to reduce reading fatigue and page flipping. The tables also provide excellent quick reference tools for review and study.
- Complete walkouts of example solutions and step-by-step instruction showcase organizational problem-solving processes and focus student attention on key elements. This feature aligns with current STEM research, emphasizing direct instruction in order to improve math



Calculator Tip boxes and new calculator button graphics show students how calculations might look on their own calculators, helping with visualization and reducing calculator anxiety and frustration.



Math Rule icon appears in the margin next to mathematical rules that are important for students to remember.



- Math Show Off boxes provide students with opportunities to further build confidence in content knowledge and show what they know to their peers.
- Revised Common Error boxes emphasize some common mistakes or areas of difficulty experienced by students.
- Four-colour text design and new visual graphics help to illustrate mathematical relationships and concepts, enhancing visual presentation of material rather than relying entirely on written descriptions.

#### **PEDAGOGICAL FEATURES:**

In addition to the new features added for the third Canadian edition, the authors have built upon a foundation of pedagogical features from previous editions of the text.

- Learning objectives are listed at the beginning of each chapter and directly link to each section of the chapter, stating specifically what the student should be able to achieve upon completing
- The numerous **examples** form the backbone of the textbook. They are fully worked out and provide step-by-step instruction to help the student complete the exercises.
- The examples, and often the text itself, include discussions of many technical applications. They are included for classes that wish to cover these topics, and also enhance student engagement by showing that mathematics has real uses. The Index of Applications, which is printed on the endpapers, will help instructors and students locate specific applications.
- **Problems with approximate solutions** are also available in the text. These include not only expressions and equations with approximate constants, but also those that do not yield to many of the exact methods that are taught, and must be tackled with an approximate method.
- Also included are suggestions on how to estimate an answer in order for students to check their work. Suggestions for estimation are provided in the Chapter 3 material on word problems. Following that, many applications examples begin with an estimation step or end with a check, or simply an examination of the answer for reasonableness.

#### **PROBLEM MATERIAL FEATURES:**

- Thousands of exercises are included to give students the essential practice they need to learn mathematics. Exercises are given after each section, graded by difficulty and grouped by type, to allow practice in a particular area.
- Chapter review problems cover concepts from the chapter and are generally grouped according to the section in which they appear in the text.
- Answers to all odd-numbered problems are given in Answers to Selected Problems at the back of the book.
- Complete solutions to every problem are contained in the **Instructor Solutions Manual**.





x Preface

#### **INSTRUCTOR AND STUDENT RESOURCES:**

- Instructor Solutions Manual containing worked out solutions to every problem in the text.
- Test bank offered in both Word and computerized formats
- PowerPoint slides designed to support classroom lectures
- All appendices are now available as online resources (www.wiley.com/go/caltercanada):
  - A. Summary of Facts and Formulas
  - B. Conversion Factors
  - C. Table of Integrals
  - D. Graphing Calculator and Computer Applications

#### **WileyPLUS**

*WileyPLUS*: An innovative, research-based online environment for effective teaching and learning.

*WileyPLUS* builds students' confidence because it takes the guesswork out of studying by providing students with a clear roadmap: what to do, how to do it, if they did it right. Students will take more initiative so you'll have greater impact on their achievement in the classroom and beyond.

This edition includes **ORION**, an adaptive, personalized learning experience that delivers easy-to-use analytics that allow instructors to see exactly where their students excel and where they need help. ORION helps students to learn by learning about them, and providing practice where they need it most. As a result, students will use their study time more effectively.

#### **ACKNOWLEDGEMENTS:**

Many thanks to our contributors for supplements and applications:

Alexei Gokhman, Humber College

Ioulia Kim, Humber College

Midori Kobayashi, Humber College

Lisa MacKay, SAIT Polytechnic

Richard Mitchell, Humber College

Wendi Morrison, Sheridan College

Natalia Pshenitsyna, Sheridan College

Trevor Warren, Confederation College

Derek Wellington, Lambton College

We wish to thank all of the reviewers of the Canadian edition. They are:

Claudia Calin, NAIT
Lisa MacKay, SAIT Polytechnic
Ermra Cami, Humber College
Siobhan Carroll, Seneca College
Harry Matsugu, Humber College
Lauren Fuentes, Durham College
Amin Ghobeity, Sheridan College
Lynda Graham, Sheridan College
Atif Mohamed, Seneca College

Stuart Hood, Conestoga College Kulsoom Mohammadi, Red River College
Marlene Hutscal, NAIT Amy Phuong Hoang, Niagara College
Najam Khaja, Centennial College Svitlana Pshenychna, Humber College
Midori Kobayashi, Humber College Don Spencer, Saskatchewan Polytechnic

Frank Kovacic, Durham College Frosina Stojanovska-Pocuca, Mohawk College

Stephen Krizan, SAIT Polytechnic Alan Warren, Lambton College Brian Lim, Humber College Don Vander Klok, Lambton College

Preface xi

A textbook like this requires an entire team to see it through to completion.

I would like to thank the awesome people at Wiley again for this tremendous opportunity. To Susie Ponte for coming up with the original idea to have me write this book and supporting me through this edition. To Zoë Craig for her support and encouragement for this edition. Finally, to Andrea Grzybowski, taskmaster extraordinaire, for all your gentle reminders that helped to keep us on task.

Thanks to all my colleagues at Durham College, especially Lauren Fuentes and Tony Van Schyndel, for your continuing inspiration and support in this endeavour. To my writing partner and friend Sarah White, for your amazing support and offering the best feedback to me. We make an awesome team!

Again to my parents for all of your gifts including the logic, patience, and creative vision to see beauty in numbers and the ability to problem solve. To my wife Irene and daughter Alyssa (and Patrick) – thank you for all your support and understanding. I love you.

I dedicate this book to all college students to whom math doesn't come easy, to Sarah's son Andrew White, who has taught me so much during this edition, and to the memories of my dad, Doug, and my daughter Brianne.

Paul Wraight, Oshawa, ON

First and foremost, a very special thank you to my colleague and forever friend Paul Wraight for seeing the talent within me and having the confidence in my abilities to make our vision of this textbook a reality. Paul, you are an extraordinary educator and person and I don't know what I would ever do without you in my life. To the team at Wiley, for your faith in Paul to bring me onboard and for providing me with this incredible professional opportunity. To Zoë Craig and Andrea Grzybowski for keeping us on task, on track, and supporting our pedagogical approach. To my parents, Jean and Richard, and my husband Jeff for your ongoing support and love throughout this project and many other journeys. To all of my students, especially my children Madelaine and Andrew: you always inspire me to see the world (including math) through your eyes. This book is dedicated to you.

Sarah White, Oshawa, ON

## **Foreword**

As Associate Director of the College Mathematics Project (CMP) and the College Student Achievement Project (CSAP), I have had the pleasure of working with Paul Wraight over the past seven years. In his role as President of the Ontario Colleges Mathematics Association (OCMA), Paul has contributed significantly to the success of both the CMP and the CSAP, projects that have involved all 24 of Ontario's Colleges of Applied Arts & Technology as well as its 72 school boards. The research for these projects has included analysis of the mathematics achievement of students in their first year of college and deliberations over ways to improve student success.

The pedagogical approach of *Technical Mathematics with Calculus*, Third Canadian Edition is fully aligned with the recommendations of the CMP and the CSAP, specifically those highlighting the need to increase basic numeracy skills of college students. The author team has been careful to incorporate techniques and features throughout this text to enhance student learning and retention. They accomplish this by focusing the student's attention on key elements and presenting the content in a visually appealing, user friendly, manageable, and compact manner. They have integrated the latest research on STEM teaching and learning with an emphasis on direct instruction to improve math skills.

During our most recent CSAP forum, former college president and deputy minister Dr. Charles Pascal pointed out that, "the best teachers are not 'brainiacs;' they are people who love their subject matter, who had to break it down for themselves, and who want to build a bridge for those whose learning success is their passion." This author team shares this passion for learning success and their text builds bridges for students in a warm and inviting manner. Overall, this book shares our common goal of helping today's students overcome their numeracy skills challenges and advances our common vision of increasing success for all students.

Graham Orpwood, PhD

Professor Emeritus, York University

# **Contents**

1	Num	erical Computation	1	
	1-1 1-2 1-3 1-4 1-5 1-6 1-7	The Number Types 1 Numerical Operations 7 Order of Operations 17 Scientific and Engineering Notation 20 Units of Measurement 23 Substituting into Equations and Formulas 29 Percentage 31 Chapter 1 Review Problems 38		
2	Intro	duction to Algebra	40	
	2-1 2-2 2-3 2-4 2-5	Algebraic Expressions 40 Addition and Subtraction of Algebraic Expressions 45 Integral Exponents 49 Multiplication of Algebraic Expressions 56 Division of Algebraic Expressions 62 Chapter 2 Review Problems 67		
3	Simp	ole Equations and Word Problems	70	
	3-1 3-2 3-3 3-4 3-5	Solving First-Degree Equations 70 Solving Word Problems 77 Financial Problems 83 Mixture Problems 84 Statics Problems 88 Chapter 3 Review Problems 91		
4	Func	tions	93	
	4-1 4-2 4-3	Functions and Relations 94 Functional Notation 101 Composite Functions and Inverse Functions 107 Chapter 4 Review Problems 111		
5	Grap	hs	112	
	5-1 5-2 5-3 5-4 5-5	Plotting Rectangular Coordinates 112 Graphing a Function Using Ordered Pairs 115 Graphing a Linear Function 117 Graphing Empirical Data, Formulas, and Parametric Equations 1 Solving Equations with Graphs 122 Chapter 5 Review Problems 124	120	

xiv Contents

6	Geom	ietry	125
	6-1	Straight Lines and Angles 125	
	6-2	Polygons 130	
	6-3	Triangles 131	
	6-4	Quadrilaterals 137	
	6-5	Circles 139	
	6-6	Volumes and Areas of Solids 143	
	0 0	Chapter 6 Review Problems 146	
7	Right	Triangles and Vectors	147
	7-1	Angles and Their Measures 147	
	7-2	The Trigonometric Functions 151	
	7-3	Finding the Angle When the Trigonometric Function Is Given 155	
	7-4	Solution of Right Triangles 156	
	7-5	Applications of the Right Triangle 160	
	7-6	Vectors 164	
	7-7	Applications of Vectors 168	
		Chapter 7 Review Problems 171	
	F4-	and Footowing	470
8	Facto	ors and Factoring	173
	8–1	Common Factors 173	
	8–2	Difference of Two Squares 175	
	8–3	Factoring Quadratic Trinomials 178	
	8-4	Factoring by Grouping 182	
	8–5	The General Quadratic Trinomial 182	
	8-6	The Perfect Square Trinomial 185	
	8-7	Sum or Difference of Two Cubes 187	
		Chapter 8 Review Problems 188	
9	Fract	ions and Fractional Equations	190
9	<b>Fract</b> 9-1	ions and Fractional Equations Simplification of Fractions 190	190
9		<u>-</u>	190
9	9-1	Simplification of Fractions 190	190
9	9-1 9-2	Simplification of Fractions 190 Multiplication and Division of Fractions 195	190
9	9-1 9-2 9-3	Simplification of Fractions 190 Multiplication and Division of Fractions 195 Addition and Subtraction of Fractions 197	190
9	9-1 9-2 9-3 9-4	Simplification of Fractions 190 Multiplication and Division of Fractions 195 Addition and Subtraction of Fractions 197 Complex Fractions 201	190
9	9-1 9-2 9-3 9-4 9-5	Simplification of Fractions 190 Multiplication and Division of Fractions 195 Addition and Subtraction of Fractions 197 Complex Fractions 201 Fractional Equations 203	190
9	9-1 9-2 9-3 9-4 9-5 9-6	Simplification of Fractions 190 Multiplication and Division of Fractions 195 Addition and Subtraction of Fractions 197 Complex Fractions 201 Fractional Equations 203 Word Problems Leading to Fractional Equations 205	190
	9-1 9-2 9-3 9-4 9-5 9-6 9-7	Simplification of Fractions 190 Multiplication and Division of Fractions 195 Addition and Subtraction of Fractions 197 Complex Fractions 201 Fractional Equations 203 Word Problems Leading to Fractional Equations 205 Literal Equations and Formula Manipulation 210 Chapter 9 Review Problems 214	
9	9-1 9-2 9-3 9-4 9-5 9-6 9-7	Simplification of Fractions 190 Multiplication and Division of Fractions 195 Addition and Subtraction of Fractions 197 Complex Fractions 201 Fractional Equations 203 Word Problems Leading to Fractional Equations 205 Literal Equations and Formula Manipulation 210 Chapter 9 Review Problems 214	190 216
	9-1 9-2 9-3 9-4 9-5 9-6 9-7	Simplification of Fractions 190 Multiplication and Division of Fractions 195 Addition and Subtraction of Fractions 197 Complex Fractions 201 Fractional Equations 203 Word Problems Leading to Fractional Equations 205 Literal Equations and Formula Manipulation 210 Chapter 9 Review Problems 214  tems of Linear Equations Systems of Two Linear Equations 216	
	9-1 9-2 9-3 9-4 9-5 9-6 9-7 <b>Sys</b> t 10-1 10-2	Simplification of Fractions 190 Multiplication and Division of Fractions 195 Addition and Subtraction of Fractions 197 Complex Fractions 201 Fractional Equations 203 Word Problems Leading to Fractional Equations 205 Literal Equations and Formula Manipulation 210 Chapter 9 Review Problems 214  tems of Linear Equations Systems of Two Linear Equations 216 Other Systems of Equations 223	
	9-1 9-2 9-3 9-4 9-5 9-6 9-7 <b>Syst</b> 10-1 10-2 10-3	Simplification of Fractions 190 Multiplication and Division of Fractions 195 Addition and Subtraction of Fractions 197 Complex Fractions 201 Fractional Equations 203 Word Problems Leading to Fractional Equations 205 Literal Equations and Formula Manipulation 210 Chapter 9 Review Problems 214  tems of Linear Equations Systems of Two Linear Equations 216 Other Systems of Equations 223 Word Problems with Two Unknowns 227	
	9-1 9-2 9-3 9-4 9-5 9-6 9-7 <b>Sys</b> t 10-1 10-2	Simplification of Fractions 190 Multiplication and Division of Fractions 195 Addition and Subtraction of Fractions 197 Complex Fractions 201 Fractional Equations 203 Word Problems Leading to Fractional Equations 205 Literal Equations and Formula Manipulation 210 Chapter 9 Review Problems 214  tems of Linear Equations Systems of Two Linear Equations 216 Other Systems of Equations 223 Word Problems with Two Unknowns 227	
10	9-1 9-2 9-3 9-4 9-5 9-6 9-7 <b>Sys</b> t 10-1 10-2 10-3 10-4	Simplification of Fractions 190 Multiplication and Division of Fractions 195 Addition and Subtraction of Fractions 197 Complex Fractions 201 Fractional Equations 203 Word Problems Leading to Fractional Equations 205 Literal Equations and Formula Manipulation 210 Chapter 9 Review Problems 214  tems of Linear Equations Systems of Two Linear Equations 223 Word Problems with Two Unknowns 227 Systems of Three Linear Equations 234 Chapter 10 Review Problems 239	216
	9-1 9-2 9-3 9-4 9-5 9-6 9-7 <b>Sys</b> t 10-1 10-2 10-3 10-4	Simplification of Fractions 190 Multiplication and Division of Fractions 195 Addition and Subtraction of Fractions 197 Complex Fractions 201 Fractional Equations 203 Word Problems Leading to Fractional Equations 205 Literal Equations and Formula Manipulation 210 Chapter 9 Review Problems 214  tems of Linear Equations Systems of Two Linear Equations 216 Other Systems of Equations 223 Word Problems with Two Unknowns 227 Systems of Three Linear Equations 234 Chapter 10 Review Problems 239	
10	9-1 9-2 9-3 9-4 9-5 9-6 9-7 <b>Sys</b> t 10-1 10-2 10-3 10-4	Simplification of Fractions 190 Multiplication and Division of Fractions 195 Addition and Subtraction of Fractions 197 Complex Fractions 201 Fractional Equations 203 Word Problems Leading to Fractional Equations 205 Literal Equations and Formula Manipulation 210 Chapter 9 Review Problems 214  tems of Linear Equations Systems of Two Linear Equations 223 Word Problems with Two Unknowns 227 Systems of Three Linear Equations 234 Chapter 10 Review Problems 239	216
10	9-1 9-2 9-3 9-4 9-5 9-6 9-7 <b>Sys</b> i 10-1 10-2 10-3 10-4	Simplification of Fractions 190 Multiplication and Division of Fractions 195 Addition and Subtraction of Fractions 197 Complex Fractions 201 Fractional Equations 203 Word Problems Leading to Fractional Equations 205 Literal Equations and Formula Manipulation 210 Chapter 9 Review Problems 214  tems of Linear Equations Systems of Two Linear Equations 216 Other Systems of Equations 223 Word Problems with Two Unknowns 227 Systems of Three Linear Equations 234 Chapter 10 Review Problems 239  erminants Second-Order Determinants 241	216
10	9-1 9-2 9-3 9-4 9-5 9-6 9-7 <b>Sys</b> † 10-1 10-2 10-3 10-4	Simplification of Fractions 190 Multiplication and Division of Fractions 195 Addition and Subtraction of Fractions 197 Complex Fractions 201 Fractional Equations 203 Word Problems Leading to Fractional Equations 205 Literal Equations and Formula Manipulation 210 Chapter 9 Review Problems 214  tems of Linear Equations Systems of Two Linear Equations 216 Other Systems of Equations 223 Word Problems with Two Unknowns 227 Systems of Three Linear Equations 234 Chapter 10 Review Problems 239  erminants  Second-Order Determinants 241 Third-Order Determinants 246	216

Contents XV

12	Matı	rices	260	
	12-1	Definitions 260		
	12-2	Operations with Matrices 265		
	12-3	The Inverse of a Matrix 276		
	12-4	Solving a System of Linear Equations by Matrix Inversion 279		
		Chapter 12 Review Problems 282		
13	Expo	onents and Radicals	284	
	13-1	Integral Exponents 284		
	13-2	Simplification of Radicals 288		
	13-3	Operations with Radicals 293		
	13-4			
		Chapter 13 Review Problems 301		
4.4	0	lastic Parastica	200	
14	Quad	Iratic Equations	302	
	14-1	Solving Quadratics by Factoring 302		
	14-2	Solving Quadratics by Completing the Square 308		
	14-3	Solving Quadratics by Formula 309		
	14-4	Applications and Word Problems 312		
		Graphing the Quadratic Function 314		
	14-6	1 1		
	14-7			
	14-8	Systems of Quadratic Equations 319 Chapter 14 Parious Problems 322		
		Chapter 14 Review Problems 322		
15	Oblid	que Triangles and Vectors	323	
	15-1	Trigonometric Functions of Any Angle 323	0_0	
		Law of Cosines 335		
		Applications 339		
	15-5	Addition of Vectors 342		
	10 0	Chapter 15 Review Problems 346		
		1		
16	Radi	an Measure, Arc Length, and Circular Motion	347	
	16-1	Radian Measure 347		
	16-2	Arc Length 354		
	16-3	Uniform Circular Motion 357		
		Chapter 16 Review Problems 359		
17	Grap	hs of the Trigonometric Functions	360	
	17-1	The Sine Curve 360		
	17-2	The General Sine Wave, $y = a \sin(bx + c)$ 364		
	17-3	Quick Sketching of the Sine Curve 370		
	17-4	Graphs of More Trigonometric Functions 372		
	17-5	The Sine Wave as a Function of Time 377		
	17-6	Polar Coordinates 384		
	17–7	Graphing Parametric Equations 388		
		Chapter 17 Review Problems 390		

xvi Contents

18	Trigonometric Identities and Equations	392
	<b>18–1</b> Fundamental Identities 392	
	<b>18–2</b> Sum or Difference of Two Angles 397	
	18-3 Functions of Double Angles 402	
	<b>18–4</b> Functions of Half-Angles 404	
	<b>18–5</b> Trigonometric Equations 407	
	<b>18–6</b> Inverse Trigonometric Functions 413	
	Chapter 18 Review Problems 415	
19	Ratio, Proportion, and Variation	417
	<b>19–1</b> Ratio and Proportion 417	
	19–2 Direct Variation 421	
	19–3 The Power Function 424	
	<b>19–4</b> Inverse Variation 431	
	<b>19–5</b> Functions of More Than One Variable 434	
	Chapter 19 Review Problems 437	
20	Exponential and Logarithmic Functions	440
	<b>20–1</b> The Exponential Function 440	
	20–2 Exponential Growth and Decay 444	
	<b>20–3</b> Logarithms 452	
	<b>20–4</b> Properties of Logarithms 456	
	<b>20–5</b> Exponential Equations 462	
	<b>20–6</b> Logarithmic Equations 468	
	<b>20–7</b> Graphs on Logarithmic and Semilogarithmic Paper 471	
	Chapter 20 Review Problems 477	
21	Complex Numbers	479
	21–1 Complex Numbers in Rectangular Form 480	
	<ul><li>21-1 Complex Numbers in Rectangular Form 480</li><li>21-2 Graphing Complex Numbers 485</li></ul>	
	- · · · · · · · · · · · · · · · · · · ·	
	21-2 Graphing Complex Numbers 485	
	<ul> <li>21-2 Graphing Complex Numbers 485</li> <li>21-3 Complex Numbers in Trigonometric and Polar Forms 485</li> </ul>	
	<ul> <li>21-2 Graphing Complex Numbers 485</li> <li>21-3 Complex Numbers in Trigonometric and Polar Forms 485</li> <li>21-4 Complex Numbers in Exponential Form 490</li> </ul>	
	<ul> <li>21-2 Graphing Complex Numbers 485</li> <li>21-3 Complex Numbers in Trigonometric and Polar Forms 485</li> <li>21-4 Complex Numbers in Exponential Form 490</li> <li>21-5 Vector Operations Using Complex Numbers 493</li> </ul>	
22	<ul> <li>21-2 Graphing Complex Numbers 485</li> <li>21-3 Complex Numbers in Trigonometric and Polar Forms 485</li> <li>21-4 Complex Numbers in Exponential Form 490</li> <li>21-5 Vector Operations Using Complex Numbers 493</li> <li>21-6 Alternating Current Applications 495</li> </ul>	501
22	<ul> <li>21-2 Graphing Complex Numbers 485</li> <li>21-3 Complex Numbers in Trigonometric and Polar Forms 485</li> <li>21-4 Complex Numbers in Exponential Form 490</li> <li>21-5 Vector Operations Using Complex Numbers 493</li> <li>21-6 Alternating Current Applications 495</li></ul>	501
22	<ul> <li>21-2 Graphing Complex Numbers 485</li> <li>21-3 Complex Numbers in Trigonometric and Polar Forms 485</li> <li>21-4 Complex Numbers in Exponential Form 490</li> <li>21-5 Vector Operations Using Complex Numbers 493</li> <li>21-6 Alternating Current Applications 495</li></ul>	501
22	<ul> <li>21-2 Graphing Complex Numbers 485</li> <li>21-3 Complex Numbers in Trigonometric and Polar Forms 485</li> <li>21-4 Complex Numbers in Exponential Form 490</li> <li>21-5 Vector Operations Using Complex Numbers 493</li> <li>21-6 Alternating Current Applications 495</li></ul>	501
22	21-2 Graphing Complex Numbers 485 21-3 Complex Numbers in Trigonometric and Polar Forms 485 21-4 Complex Numbers in Exponential Form 490 21-5 Vector Operations Using Complex Numbers 493 21-6 Alternating Current Applications 495 Chapter 21 Review Problems 500  Analytic Geometry 22-1 The Straight Line 502 22-2 The Circle 513	501
22	21-2 Graphing Complex Numbers 485 21-3 Complex Numbers in Trigonometric and Polar Forms 485 21-4 Complex Numbers in Exponential Form 490 21-5 Vector Operations Using Complex Numbers 493 21-6 Alternating Current Applications 495 Chapter 21 Review Problems 500  Analytic Geometry 22-1 The Straight Line 502 22-2 The Circle 513 22-3 The Parabola 519	501
22	21-2 Graphing Complex Numbers 485 21-3 Complex Numbers in Trigonometric and Polar Forms 485 21-4 Complex Numbers in Exponential Form 490 21-5 Vector Operations Using Complex Numbers 493 21-6 Alternating Current Applications 495 Chapter 21 Review Problems 500  Analytic Geometry 22-1 The Straight Line 502 22-2 The Circle 513 22-3 The Parabola 519 22-4 The Ellipse 526	501
	21-2 Graphing Complex Numbers 485 21-3 Complex Numbers in Trigonometric and Polar Forms 485 21-4 Complex Numbers in Exponential Form 490 21-5 Vector Operations Using Complex Numbers 493 21-6 Alternating Current Applications 495 Chapter 21 Review Problems 500  Analytic Geometry 22-1 The Straight Line 502 22-2 The Circle 513 22-3 The Parabola 519 22-4 The Ellipse 526 22-5 The Hyperbola 534	501 544
	21-2 Graphing Complex Numbers 485 21-3 Complex Numbers in Trigonometric and Polar Forms 485 21-4 Complex Numbers in Exponential Form 490 21-5 Vector Operations Using Complex Numbers 493 21-6 Alternating Current Applications 495 Chapter 21 Review Problems 500  Analytic Geometry 22-1 The Straight Line 502 22-2 The Circle 513 22-3 The Parabola 519 22-4 The Ellipse 526 22-5 The Hyperbola 534 Chapter 22 Review Problems 542  Binary, Hexadecimal, Octal, and BCD Numbers	
	21-2 Graphing Complex Numbers 485 21-3 Complex Numbers in Trigonometric and Polar Forms 485 21-4 Complex Numbers in Exponential Form 490 21-5 Vector Operations Using Complex Numbers 493 21-6 Alternating Current Applications 495 Chapter 21 Review Problems 500  Analytic Geometry 22-1 The Straight Line 502 22-2 The Circle 513 22-3 The Parabola 519 22-4 The Ellipse 526 22-5 The Hyperbola 534 Chapter 22 Review Problems 542  Binary, Hexadecimal, Octal, and BCD Numbers 23-1 The Binary Number System 544	
	21-2 Graphing Complex Numbers 485 21-3 Complex Numbers in Trigonometric and Polar Forms 485 21-4 Complex Numbers in Exponential Form 490 21-5 Vector Operations Using Complex Numbers 493 21-6 Alternating Current Applications 495 Chapter 21 Review Problems 500  Analytic Geometry 22-1 The Straight Line 502 22-2 The Circle 513 22-3 The Parabola 519 22-4 The Ellipse 526 22-5 The Hyperbola 534 Chapter 22 Review Problems 542  Binary, Hexadecimal, Octal, and BCD Numbers 23-1 The Binary Number System 544 23-2 The Hexadecimal Number System 550	
	21-2 Graphing Complex Numbers 485 21-3 Complex Numbers in Trigonometric and Polar Forms 485 21-4 Complex Numbers in Exponential Form 490 21-5 Vector Operations Using Complex Numbers 493 21-6 Alternating Current Applications 495 Chapter 21 Review Problems 500  Analytic Geometry 22-1 The Straight Line 502 22-2 The Circle 513 22-3 The Parabola 519 22-4 The Ellipse 526 22-5 The Hyperbola 534 Chapter 22 Review Problems 542  Binary, Hexadecimal, Octal, and BCD Numbers 23-1 The Binary Number System 544	
	21-2 Graphing Complex Numbers 485 21-3 Complex Numbers in Trigonometric and Polar Forms 485 21-4 Complex Numbers in Exponential Form 490 21-5 Vector Operations Using Complex Numbers 493 21-6 Alternating Current Applications 495 Chapter 21 Review Problems 500  Analytic Geometry 22-1 The Straight Line 502 22-2 The Circle 513 22-3 The Parabola 519 22-4 The Ellipse 526 22-5 The Hyperbola 534 Chapter 22 Review Problems 542  Binary, Hexadecimal, Octal, and BCD Numbers 23-1 The Binary Number System 544 23-2 The Hexadecimal Number System 550 23-3 The Octal Number System 553	

Contents xvii

24	Ineq	ualities and Linear Programming	557	
	24-1	Definitions 557		
	24-2	Solving Inequalities 561		
	24-3	Linear Programming 568		
		Chapter 24 Review Problems 572		
25	Sear	iences, Series, and the Binomial Theorem	573	
	_			
	25-1 25-2	Sequences and Series 573 Arithmetic Progressions 578		
	25-2 25-3	Geometric Progressions 584		
	25-4	Infinite Geometric Progressions 587		
	25-5	The Binomial Theorem 591		
	20 0	Chapter 25 Review Problems 599		
26	Intro	duction to Statistics and Probability	601	
20		•	001	
	26-1	Definitions and Terminology 601		
	26-2 26-3	Frequency Distributions 605		
	26-3 26-4	Numerical Description of Data 610 Introduction to Probability 619		
	26-5	The Normal Curve 627		
	26-6	Standard Errors 631		
		Process Control 636		
		Regression 644		
		Chapter 26 Review Problems 648		
		1		
27	Deriv	atives of Algebraic Functions	651	
	27-1	Limits 651	<b>552</b>	
	27-1 27-2	The Derivative 658		
	27-2	Rules for Derivatives 666		
		Derivative of a Function Raised to a Power 669		
		Derivatives of Products and Quotients 672		
	27-6	Derivatives of I roducts and Quotients 672  Derivatives of Implicit Relations 676		
	27-7			
		Chapter 27 Review Problems 680		
		1		
28	Gran	hical Applications of the Derivative	682	
	-	• •	<b>552</b>	
	28-1 28-2	Tangents and Normals 682 Maximum, Minimum, and Inflection Points 685		
	28-2	Sketching, Verifying, and Interpreting Graphs 693		
	28-4	Approximate Solution of Equations by Newton's Method 696		
	20 1	Chapter 28 Review Problems 698		
		onapter 20 Neview Problems 050		
29	Anni	ied Applications of the Derivative	699	
23			033	
	29-1	Rate of Change 699		
	29-2 29-3	Motion of a Point 703 Related Rates 709		
		Optimization 714		
	<i>⊒</i>	Chapter 29 Review Problems 722		
		r		

xviii Contents

	<b>30</b> Ir	tegration	724
		_	124
		-1 The Indefinite Integral 724	
	30	-2 Rules for Finding Integrals 731	
		-3 Constant of Integration 736	
		-4 The Definite Integral 738	
		-5 Approximate Area Under a Curve 740	
	30	-6 Exact Area Under a Curve 745	
		Chapter 30 Review Problems 747	
3	31 A	pplications of the Integral	748
	3]	-1 Applications to Motion 748	
		-2 Applications to Electric Circuits 752	
		-3 Finding Areas by Means of the Definite Integral 754	
		-4 Volumes by Integration 762	
		Chapter 31 Review Problems 767	
	32 N	ore Applications of the Integral	769
			. 03
		-1 Length of Arc 769	
		-2 Area of Surface of Revolution 772	
		-3 Centroids 774	
		-4 Fluid Pressure 781	
		-5 Work 783	
	32	-6 Moment of Inertia 786	
		Chapter 32 Review Problems 791	
3		erivatives of Trigonometric, Logarithmic,	
	а	nd Exponential Functions	792
	33	-1 Derivatives of the Sine and Cosine Functions 792	
	33	<b>-2</b> Derivatives of the Tangent, Cotangent, Secant, and Cosecant Functions	798
	33	-3 Derivatives of the Inverse Trigonometric Functions 802	
		-4 Derivatives of Logarithmic Functions 804	
		-5 Derivatives of the Exponential Function 809	
		Chapter 33 Review Problems 813	
3	34 N	ethods of Integration	814
		_	J <b>_</b> .
		<ul> <li>-1 Integrals of Exponential and Logarithmic Functions 814</li> <li>-2 Integrals of the Trigonometric Functions 817</li> </ul>	
		-3 Average and Root Mean Square Values 819	
		-4 Integration by Parts 821	
		-4 Integration by Farts 821 -5 Integrating Rational Fractions 824	
		-5 Integrating Rational Fractions 824  -6 Integrating by Algebraic Substitution 830	
		-7 Integrating by Argeorate Substitution 833	
		-7 Integrating by Trigonometric Substitution 833 -8 Improper Integrals 836	
		-9 Approximate Value of a Definite Integral 838	
	<i>J</i> -	Chapter 34 Review Problems 844	
			0.45
	2E D	ifforontial Equations	V/II-
3		ifferential Equations	845
	35	-1 Definitions 845	845
3	35 35	<ul> <li>Definitions 845</li> <li>Graphical and Numerical Solution of Differential Equations 848</li> </ul>	845
3	35 35 35	-1 Definitions 845	845

Contents xix

	Ansv	vers to Selected Problems	953	
		Chapter 37 Review Problems 951		
	37-8	A Numerical Method for Finding Fourier Series 949		
		Waveforms with Period of 2L 946		
		Waveform Symmetries 942		
		Fourier Series 936		
		Operations with Power Series 933		
		Taylor Series 929		
	37-2	Maclaurin Series 922		
	37-1	Convergence and Divergence of Infinite Series 920		
<b>37</b>	Infin	ite Series	919	
		Omptet 55 Review Hobients 717		
	30-0	Chapter 36 Review Problems 917		
		Numerical Solution of First-Order Differential Equations 911  Numerical Solution of Second-Order Differential Equations 914		
		Electrical Applications 907 Numerical Solution of First-Order Differential Equations 911		
	36-3	Solving Differential Equations by the Laplace Transform 903		
	36-2	Inverse Transforms 901 Solving Differential Equations by the Laplace Transforms 902		
	36-1	The Laplace Transform of a Function 894		
		-	<del>004</del>	
36		ing Differential Equations by the Laplace sform and by Numerical Methods	894	
		*		
		Chapter 35 Review Problems 892		
		RLC Circuits 885		
	35-12	Second-Order Differential Equations with Right Side Not Zero 880		
	33 11	Coefficients and Right Side Zero 874		
		Second-Order Differential Equations 873 Second-Order Differential Equations with Constant		
	33-10			

**35–5** First-Order Homogeneous Differential Equations 856

Geometric Applications of First-Order Differential Equations 863

**35–6** First-Order Linear Differential Equations 858

**35–8** Exponential Growth and Decay 866 **35–9** Series *RL* and *RC* Circuits 868

35-7

# 1

# Numerical Computation

#### ••• OBJECTIVES •••••

When you have completed this chapter, you should be able to:

- **Identify** number types and systems, using principles of significant digits and rounding.
- **Solve** numerical operations using addition, subtraction, multiplication, division, reciprocals, exponents, and roots.
- **Follow** the correct order of operations to solve multi-operational problems.
- **Convert** numbers to and from scientific and engineering notation format and solve calculations with them in numerical operations.
- **Convert** units of measurement using conversion factors.
- Solve equations and formulas through substitution.
- Transform numbers into percent values and calculate percentages.

#### **1–1** The Number Types

In mathematics, you will have trouble understanding the material unless you clearly understand the language (or meaning) of the words that are being used. So, before we start our calculator practice, let's review some definitions in Table 1-1.

**TABLE 1-1** Number Types

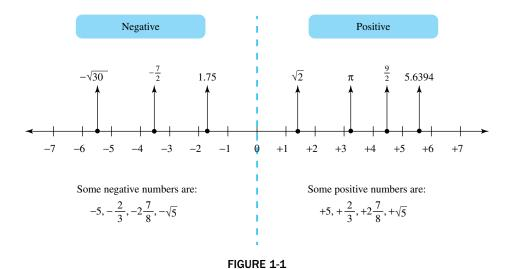
Number Type	Definition	Example	Explanation
Integers or Signed Numbers	Whole numbers (including zero and negative whole numbers)	, -3, -2, -1, 0, 1, 2, 3	A <i>positive</i> (+) <i>number</i> is greater than zero (right side of zero on number line).  A <i>negative</i> (-) <i>number</i> is less than zero (left side of zero on number line).
			It is a good idea when working with signed numbers to write either the (+) or (-) in front of the number to avoid confusion. However, the (+) sign is usually omitted because it is implied.

(continued)

 TABLE 1-1
 Number Types (continued)

Number Type	Definition	Example	Explanation
Rational Numbers	Includes integers and all other numbers that can be expressed as the <i>quotient</i> of two integers.	$\frac{1}{2}$ , $-\frac{3}{5}$ , $\frac{57}{23}$ , $-\frac{98}{99}$ , 7	A <i>quotient</i> is a number formed by dividing one number by another number.
Irrational Numbers	Numbers that <i>can-not</i> be expressed as the quotient of two integers.	$\sqrt{2}$ , $\sqrt[3]{5}$ , $\sqrt{7}$ , $\pi$	These are numbers that, written as decimals, are nonterminating and nonrepeating.
Real Numbers	Rational and irrational numbers combined together into one set of numbers.	Any number other than a complex number	Rational and irrational numbers are two separate number types until we put them together into a single set of "real" numbers.
Complex Numbers	Any imaginary number (non-real) or a combination of a real number and an imaginary number	Any imaginary number like $\sqrt{-4}$ , and any combination like $-4 + \sqrt{-9}$	When we square a real number, even a negative one, we get a positive number. So, taking the square root of a negative number doesn't make sense as a real number, and the result is an <i>imaginary number</i> .

Note that all of the numbers we will work with in Chapter 1 are real numbers. (Complex numbers are covered in Chapter 21.)



#### **Positional Number Systems**

A *positional number system* is one which the position of a digit determines its value. Our decimal system is positional. Table 1-2 shows the values of positions in a decimal number.

#### **Place Value**

Each position in a number has a *place value* equal to the base of the number system raised to the power of the position number. The place values in the decimal number system, as well as the place names, are shown in Table 1-2.

**TABLE 1-2** Decimal Position Values

Number	Power of 10	Name
10 000	$10^4$	Ten Thousands
1 000	$10^{3}$	Thousands
100	$10^{2}$	Hundreds
10	$10^1$	Tens
1	$10^{0}$	Ones
0	0	Zero
0.1	$10^{-1}$	Tenths
0.01	$10^{-2}$	Hundredths
0.001	$10^{-3}$	Thousandths
0.0001	$10^{-4}$	Ten Thousandths

#### The Opposite of a Number

The *opposite* of a number *n* is the number which, when added to *n*, gives a sum of zero.

**Example 1:** The opposite of 2 is -2, because 2 + (-2) = 0. The opposite of -6 is +6.

Geometrically, the opposite -n of a number n lies on the opposite side of the zero point of the number line from n, and at an equal distance from the zero point (see Fig. 1-1). The opposite of a number is also called the *additive inverse* of that number.

#### **Symbols of Equality and Inequality**

Several symbols are used to show the relative positions of two quantities a and b on the number line.

- a = b means that a equals b and that a and b occupy the same position on the number line.
- $a \neq b$  means that a and b are not equal and have different locations on the number line.
- a > b means that a is greater than b and a lies to the right of b on the number line.
- a < b means that a is less than b and a lies to the left of b on the number line.
- $a \approx b$  means that a is approximately equal to b and that a and b are near each other on the number line.

#### **Absolute Value**

To get a good understanding of what absolute value means, let's look at a number line:



If both of these integers are inside "absolute value" bars, then the result is the same: either |-3| or |+3| = 3.

#### **Chapter 1 • Numerical Computation**

The *absolute value* or *magnitude* of a number *n* is defined as its distance from zero on a number line, regardless of its algebraic sign. Therefore, absolute value is *never* negative.

The absolute value of n is written between bars: |n|.

COMMON ERROR Absolute value bars | | around signed numbers are often confused with brackets. They do *not* work like parentheses, brackets, or braces with negative signs.

•

Remember: -|-4| = -4, not +4, as you would normally simplify -(-4).

**\*\*\* Example 2:** Find the value of -|3-8|.

#### Solution:

	Instruction	Looks Like
Step 1	Simplify the expression inside the absolute value bars: $3 - 8 = -5$ .	- -5
Step 2	Convert the absolute value bars around $ -5 $ to a positive sign, and replace the absolute value bars with parentheses.	-(+5)
Step 3	Remove the parentheses and associate the negative sign to the number.	-5

We can see that the opposite of an absolute value is a negative number (or zero).

**Example 3:** Find each absolute value or combination of absolute values.

- (a) |5| = 5
- (b) |-9| = (+9) or 9
- (c) |3-7|=|-4|=(+4) or 4
- (d) -|-4+7| = -|+3| = -(+3) = -3

(e) 
$$-|7-21| - |19-13| = -|-14| - |+6| = -(+14) - (+6) = -14 - 6 = -20$$

#### **Approximate Numbers**

Most of the numbers we deal with in the fields of science and technology are *approximate*, meaning that their value is somewhat uncertain.

#### \*\*\* Example 4:

- (a) All numbers that represent *measured* quantities are approximate. A certain shaft, for example, is approximately 1.75 cm in diameter.
- (b) Many *fractions* can be expressed only approximately in decimal form. Thus,  $\frac{2}{3}$  is approximately equal to 0.6667.
- (c) Irrational numbers can be written only approximately in decimal form. The number  $\sqrt{3}$  is approximately equal to 1.732.

#### **Exact Numbers**

*Exact* numbers are those that have no uncertainty.

#### **\*\*\*** Example 5:

- (a) There are exactly 24 hours in a day; no more, no less.
- (b) An automobile has exactly four wheels.
- (c) Exact numbers are usually integers, but not always. For example, an inch is *exactly* 25.4 mm, by definition.
- (d) On the other hand, not all integers represent exact amounts. For example, a certain town has a population of *approximately* 3500 people.

#### **Significant Digits**

Zeros are frequently used in decimal numbers as "placeholder zeros" in order to determine the location of the decimal point. These zeros are *not significant*. The remaining numbers (including any zeros in between them) are called *significant digits* (or sometimes significant figures).

**Example 6:** Table 1-3 outlines some rules to follow when working with significant digits, along with examples of each rule.

**TABLE 1-3** Rules for Significant Digits

Rule		Examples
All nonzero digits are significant.	497.3 37.8 18	has 4 significant digits has 3 significant digits has 2 significant digits
Zero digits to the left of the first nonzero digit are not significant and are known as "placeholder zeros" to locate the decimal point.	0.0003 0.0583 0.000 583	has 1 significant digit. has 3 significant digits. has 3 significant digits.
Zero digits located between nonzero digits are significant. This is sometimes called the "bookend case" because the zero is "bookended" by nonzero digits.	39.05 803 2.0008	has 4 significant digits. has 3 significant digits. has 5 significant digits.
Zeros to the right of the decimal point after a number are significant. They are not needed to locate the decimal point, but show that those digits are zeros because they have been measured and are important.	8.50 1.4900 2.0	has 3 significant digits. has 5 significant digits. has 2 significant digits.
Zeros at the end of a number with an "implied decimal" are usually not significant. If the decimal point is present, these zeros are significant. An overbar is also sometimes used to show the last significant zero.	10 000 10 000. 10 000	has 1 significant digit. has 5 significant digits. has 3 significant digits.

\*\*

#### **Accuracy and Precision**

The *accuracy* of a number is written as the number of significant digits in the number. The *precision* of a number is written as the position of the rightmost significant digit.

#### **\*\*\*** Example 7:

Number	Accurate to:	Precise to:
1.255	4 significant digits	thousandths
23 800	3 significant digits	hundreds
0.002	1 significant digit	thousandths
3.600	4 significant digits	thousandths

\*\*\*

#### Rounding

When asked to round your answer after a computation, it is important to follow some basic rules. *Rounding down* means that when the first discarded digit is less than 5, the last retained digit does not change. *Rounding up* means that when the first discarded digit is 5 or more, the last retained digit is increased by 1. There are different rules for rounding when dealing with statistics or accounting, which will not apply in this textbook.

#### \*\*\* Example 8:

Number	Rounded to Two Decimal Places	Rounded to Two Significant Digits
8.3654	8.36   54	8.3   654
	8.37 (rounded up)	8.4 (rounded up)
8.3456	8.35	8.3
7.365 01	7.37	7.4
14.364 999	14.36	14
142.764 999	142.76	140
3.141 592	3.14	3.1

Note that "..." to the right of a decimal number shows that more digits follow to the right, which are not shown.

#### \*\*\* Example 9:

Number	Rounded to Three Decimal Places	Rounded to Three Significant Digits
4.3654	4.365	4.37
4.3656	4.366	4.37
4.365 501	4.366	4.37
4.365 499	4.365	4.37
1.764 999	1.765	1.76
1.764 499	1.764	1.76
-8.3499	-8.350	-8.35
-8.3599	-8.360	-8.36

\*\*\*

#### **Exercise 1 • The Number Types**

#### **Equality and Inequality Signs**

Insert the proper equality or inequality sign  $(=, \approx, >, \text{ or } <)$  between each pair of numbers.

1. 7 and 10 4. -3 and -5 2. 9 and -2 5. <sup>3</sup>/<sub>4</sub> and 0.75 3. -3 and 4 6. <sup>2</sup>/<sub>3</sub> and 0.667

#### **Absolute Value**

Evaluate the expression.

7. 
$$-|9-23| - |-7+3|$$
  
8.  $-|7+45| - |-8-34|$   
9.  $|12-5+8| - |-6| + |15|$   
10.  $|13-6+9| - |-8| + |13|$   
11.  $-|3-9| - |5-11| + |21+4|$   
12.  $-|4-8| + |-5+11| - |-12-6|$ 

#### **Significant Digits**

**32.** 55.8650

State the number of significant digits in each approximate number.

<b>13</b> . 78.3	<b>21</b> . 20 000.
<b>14</b> . 925.3	<b>22</b> . $80\overline{0}\ 000$
<b>15</b> . 9274	<b>23</b> . 5000.0
<b>16</b> . 29 471	<b>24</b> . 60 000.0
<b>17</b> . 4.008	<b>25</b> . 0.9972
<b>18</b> . 5.0004	<b>26</b> . 0.875 32
<b>19</b> . 9400	<b>27</b> . 1.0000
<b>20</b> . 36 000	<b>28</b> . 63.0000
Round each number to	two decimal places.
<b>29</b> . 38.468	<b>33</b> . 398.372
<b>30</b> . 1.996	<b>34</b> . 2.9573
<b>31</b> . 96.835 001	<b>35</b> . 2985.339

**36.** 278.382

Round each number to one decimal place.		Round each number	Round each number to three significant digits.	
<b>37</b> . 13.98	<b>41</b> . 398.36	<b>49</b> . 9.284	<b>53</b> . 0.083 75	
<b>38</b> . 745.62	<b>42</b> . 34.927	<b>50</b> . 2857	<b>54</b> . 29.555	
<b>39</b> . 5.6501	<b>43</b> . 9839.2857	<b>51</b> . 0.048 25	<b>55</b> . 29.450 01	
<b>40.</b> 0.482	<b>44</b> . 0.847	<b>52</b> . 483 982	<b>56.</b> 8372	

Round each number to the nearest hundred.

<b>45</b> . 28 583	<b>47</b> . 3 845 240
<b>46.</b> 7550	<b>48.</b> 274 837

#### **1–2** Numerical Operations

A *numerical operation* can be described as an action or process used to solve a numerical problem. The most basic numerical operations are addition, subtraction, multiplication, and division. Exponents and roots are also numerical operations. Let's review the rules of these operations.

#### **Addition and Subtraction**

**TABLE 1-4** Addition and Subtraction

Numerical Operation	Rule	Example	Explanation
Addition	Signs	a + (-b) = a - b	When adding a negative number $-b$ to a number $a$ , subtract $b$ from $a$ .
	Commutative Law	a+b=b+a	You can add numbers in any order.
	Associative Law	a + (b+c) = (a+b) + c	You can group numbers to be added in different ways.
	Approximate Numbers	32.4 cm + 5.825 cm = 38.2 cm (not ≈ 38.225 cm)	When adding approximate numbers, keep as many decimal places in your answer as the number having the <i>fewest</i> decimal places or significant digits in the question. Do not use the ≈ symbol.
Subtraction	Signs	a - (-b) = a + b	When subtracting a negative number $-b$ from a number $a$ , you add $b$ to $a$ .
	Approximate Numbers	$79.434 \text{ m} - 8.9954 \text{ m} =$ $70.439 \text{ m}$ $(\text{not} \approx 70.4386 \text{ m})$	When subtracting approximate numbers, keep as many decimal places in your answer as the number having the <i>fewest</i> decimal places or significant digits in the question. Do not use the $\approx$ symbol.

#### **Adding Signed Numbers**

#### \*\*\* Example 10:

(a) 
$$7 + (-2) = 7 - 2 = 5$$

(b) 
$$-8 + (-3) = -8 - 3 = -11$$

(c) 
$$9.92 \text{ m} + (-15.36 \text{ m}) = 9.92 \text{ m} - 15.36 \text{ m} = -5.44 \text{ m}$$

#### **Subtracting Signed Numbers**

#### \*\*\* Example 11:

- (a) 15 (-3) = 15 + 3 = 18
- (b) -5 (-9) = -5 + 9 = 4

(c) 
$$-25.62 - (-5.15) = -25.62 + 5.15 = -20.47$$

#### **Subtracting Negative Numbers by Calculator**

#### COMMON ERROR



Be careful when calculating signed numbers. Calculators often have two separate buttons with the 'negative' sign. The \_\_\_\_ button is for the operation of subtraction and the \_\_\_\_\_ or \_\_\_+/\_\_ button on most calculators is for changing signs on signed numbers.

#### **Addition and Subtraction of Approximate Numbers**

It is a good practice to keep all the digits given throughout the calculation process, until your final answer is needed. Generally, for multiple calculation problems, your calculator will keep all the digits for you if you use the ANS button.

Don't round given numbers or calculations *before* computing your final calculation. Round the final calculated answer as the problem requires.

#### \*\*\* Example 12:

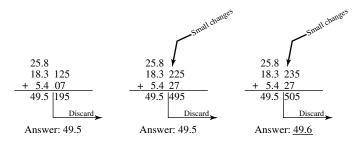


FIGURE 1-3

\*\*\* Example 13: A sports stadium contains about 3500 people. It starts to rain and 372 people leave. How many are left in the stadium?

Solution: Subtracting, we obtain

$$3500 - 372 = 3128$$

We round our answer to 3100 people, because the word "about" tells you that 3500 likely has only two significant digits.

#### **Adding and Subtracting Exact and Approximate Numbers**

When combining an exact number with an approximate number, the approximate number will limit the accuracy of the result. You will need to round the answer to the number of decimal places found in the approximate number, even if the exact number has fewer decimal places.

\*\*\* Example 14: Express 2 h and 35.8 min in minutes.

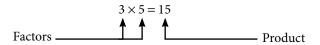
Solution: We must add an exact number, 120 min, and an approximate number, 35.8 min:

$$120 \min + 35.8 \min = 155.8 \min$$

Since 120 is an exact number, we do not round our answer to the nearest 10-min interval; instead we retain as many decimal places as in the approximate number. So our answer is 155.8 minutes.

#### **Multiplication and Division**

The numbers we multiply to get a *product* are called *factors*. For example,



\*\*\* Example 15: Use a calculator to multiply 183 by 27.

Solution: You should get  $183 \times 27 = 4941$ .

**TABLE 1-5** Multiplication and Division

Numerical Operation	Rule	Example	Explanation
Multiplication	Signs	(+a)(+b) = (-a)(-b) = +ab	If <i>a</i> and <i>b</i> have the <i>same sign</i> , the product is signed +.
		(+a)(-b) = (-a)(+b) = -ab	If <i>a</i> and <i>b</i> have <i>different signs</i> , the product is signed –.
		(+a)(-b)(+c)(-d) = +abcd $(-a)(-b)(-c) = -abc$	When multiplying a string of numbers together, if an <i>even</i> number of factors is negative, the answer will be <i>positive</i> . If an <i>odd</i> number of factors are negative, the answer will be <i>negative</i> .
	Commutative Law	ab = ba	The <i>order</i> of multiplication is not important.
	Associative Law	a(bc) = (ab)c = (ac)b = abc	We can <i>group</i> the numbers to be multiplied any way we want.
	Distributive Law	a(b+c) = ab + ac	You can multiply a factor <i>either</i> by adding the group of numbers in the brackets first <i>or</i> by multiplying each factor separately, then adding the products together.
	Approximate Numbers	123.56 × 2.21 = 273 (273.0676)  five three keep digits digits three digits	When multiplying two or more approximate numbers, round the answer to as many significant digits as the factor having the <i>fewest</i> significant digits in the question. Do not use the ≈ symbol.
	Exact Numbers	If a certain car tire weighs 32.2 kg when mounted, how much will four of these tires weigh?  Solution: 32.2(4) = 128.8 kg  Since 4 is an <i>exact</i> number, we keep as many significant digits as contained in 32.2 kg and round our answer to 129 kg.	When using <i>exact</i> numbers in a computation, treat them as if they had <i>more</i> significant digits than any of the approximate numbers in that computation.

(continued)